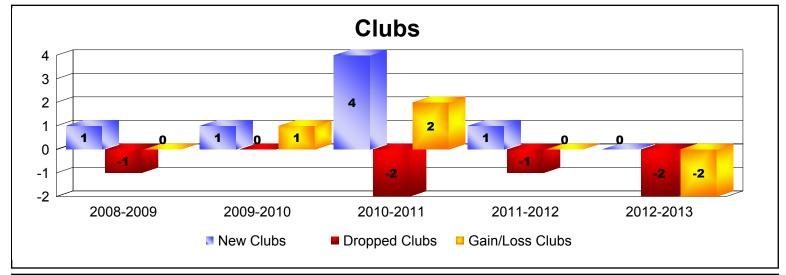
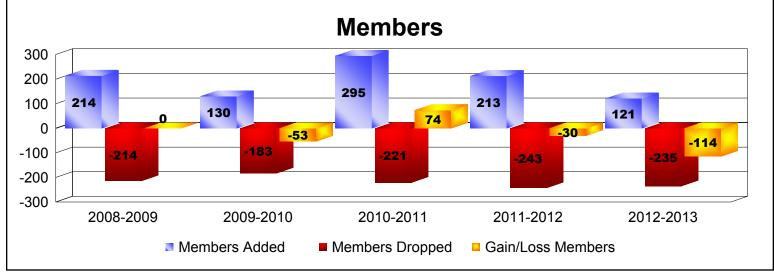
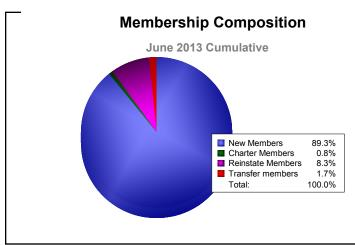
District 34 A

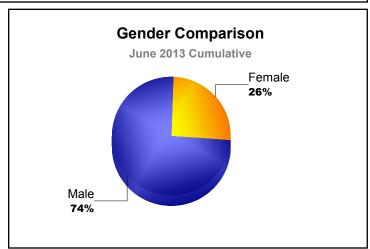
As of June 2013 Cumulative

Year	New Clubs	Dropped Clubs	Gain/ Loss Clubs	New Members	Charter Members	Reinstate Members	Transfer Members	Total Member Added	Total Members Dropped	Gain/ Loss Members
2008-2009	1	-1	0	146	55	6	7	214	-214	0
2009-2010	1	0	1	100	20	4	6	130	-183	-53
2010-2011	4	-2	2	117	163	6	9	295	-221	74
2011-2012	1	-1	0	171	31	8	3	213	-243	-30
2012-2013	0	-2	-2	108	1	10	2	121	-235	-114
Average	1	-1	0	128	54	7	5	195	-219	-25









MBR0065 Page 1 of 1 9/12/2013 11:20:12AM